# Theatre winch

### 300 kg


#### Description of the winch

The theatre winch is a high-quality and also safe winch that has been specially developed for the theatre and entertainment industry. This winch complies with the new standards for this sector, namely EN17206, and is therefore new in our range. In short, it's a great addition for Gebuwin, which literally and figuratively has the right to be "In The Picture".

#### **Product specifications**

- compliant to the EN17206 norm for stage and entertainment industry
- static safety factor 8
- The worm gear transmission has a natural braking effect
- Closed gearbox to prevent accidents
- grooved drum for single-layer storage of wire rope
- two load pressure brakes with double ratchet system for safe stable hold of the load in any position
- equipped with a spring loaded pressure roller for smooth winding on the drum
- right angled, easy to grease worm transmission and maintenance free bearings
- cable outlet upwards and downwards
- double wire rope fastening for extra safety
- adjustable and secured crank with ergonomic grip
- suitable for wall mounting
- simple and quick attachment
- paint thickness is 60 80 micron in 1 layer and in compliance with DIN/ISO 12944, C1M - RAL9005 (black)











### Options (code)

- 2 drum compartment (2D)
- increase of drum to store more rope

#### **Accessories**

- steel or stainless steel wire rope (p. 55)
- pulley block (p. 57)



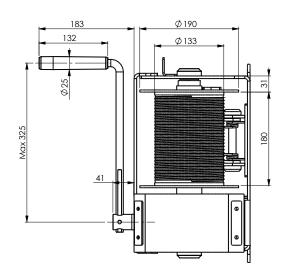


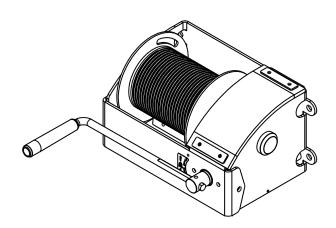


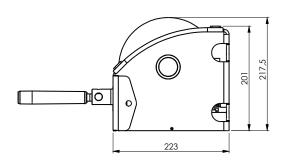
Product & instruction video on YouTube

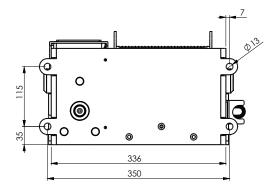


## Technical specifications TW300









Technical specifications	Unit	<u>TW300</u>	<u>TW300L</u>
Capacity 1st layer	kg	300	300
Rope diameter-Ø	mm	6	6
Rope storage 1st layer	m	10	20
Lift per crank rotation	mm	38	38
Crank effort at full load	daN	15	15
Weight (without rope)	kg	21	25
Article number	no.	77281340	77281341

Subject to change For more information, visit: www.gebuwin.com