
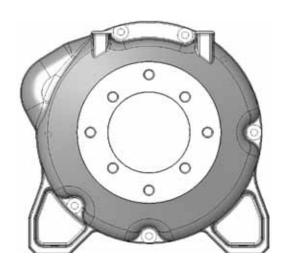


# **ALUMINUM HOUSINGS**

**TECHNO**FLEX®
The Power to Perform

# **TECHNO**FLEX® The Power to Perform





# **TECHNOFLEX Aluminum Housings**

Today, there are thousands of TECHNOFLEX aluminum housings in service throughout the world. Together with our original. TECHNOFLEX flywheel coupling and our torsionally stiff DENTEX FL flywheel couplings, our aluminum housings tackle tough gas and diesel engine applications.

The housings take up very little space, while supporting a significant amount of weight. They are available With a wide variety of mounts and sensor options.

# **Design Characteristics:**

# **Sturdy Aluminum Castings**

Heat treated aluminum housings Thick walls for extra support and thread engagement

#### **Mounts**

Foot mounts

Side mounts

Face Mounts

Top Mounts

Special pump mount options are always available







### **Features and Advantages:**


Sturdy .High-Strength . aluminum construction
Custom fit to engine starter plates
SAE and non-SAE pump mounting
Standard and special engine mounts
Custom/personalized housings available upon request
Thick wall design for heavy pump applications
Painted housings (available upon request)
Competitively priced and normally in stock

## **Applications:**

TECHNOFLEX housings are used on a variety of different diesel and gasoline applications.

# **Housings Available:**

Kubota Super Mini, Kubota Super 05, Kubota Super 03, Kubota V3300, Kubota ZB 600, Mitsubishi, Yanmar, etc.



DENTEX FL COUPLING



# **TECHNOFLEX®**

Industrivej 21 DK-8653 Them tlf. +45 8724 4545 www.technoflex.dk