

# Performance in a Compact Design

- ☑ Innovative technology to achieve flow rates up to 113 m³/hr (500 gpm) per element
- ☑ Absolute-rated for consistent product quality
- ☑ Operator-friendly cartridge and housing system
- ☑ Unique design to reduce capital investment expenses



## The CUNO<sup>™</sup> High Flow Filtration System

The CUNO<sup>TM</sup> High Flow Filtration System is an advanced design that uses 3M Innovation and CUNO's extensive filtration experience to deliver a high flow filter in a compact housing design. When compared to conventional cartridge systems, this system provides the following advantages:



#### **High Flow Capability**

The unique construction of CUNO<sup>TM</sup> High Flow Filters (patent pending) permits flow rates of up to 113 m<sup>3</sup>/hr (500 gpm) in a single cartridge. The result? Fewer filter elements to accommodate your flow requirements. In fact, the CUNO<sup>TM</sup> High Flow Filtration System requires as few as one-tenth the number of elements as competitive 2.5" (63,5 mm) pleated cartridges (see Figure 1).

#### **Compact Design**

Using fewer elements combined with an outside-to-in flow path enables a reduction in the size of housing required for your application. The CUNO<sup>TM</sup> High Flow Housing takes up as little as one-half the size of competitive housings for a given flow rate. The result is lower capital investment costs and a compact footprint that saves valuable plant space (see Figure 1).

#### **Ease of Use**

The CUNO<sup>™</sup> High Flow Filtration System is designed with ease-of-use in mind. From a user-friendly, ergonomically designed handle that makes cartridge installation and removal easier without the use of special tools or other hardware, to a unique "twist-to-lock" cartridge seating mechanism that provides a positive seal, the CUNO<sup>™</sup> High Flow System facilitates easy operation and maintenance of your filter system.

#### **CUNO<sup>TM</sup> High Flow Filter Applications**

<b>Industrial</b> - Municipal Water, RO Prefiltration, Reclaimed Water, Coolants, Nozzle Protection, Boiler Condensate
Chemical - Quench Water, Aqueous Salt Solutions, Final Products
<b>Petrochemicals</b> - Waterflooding, Produced Water, Enhanced Oil Recovery, Completion Fluids, Amine Sweetening, Final Products
Electronics - RO Prefiltration, Process Water
Food & Beverage - Process Water
Pharmaceutical - Process Water

Features	Benefits
• High flow capability of up to 113 m <sup>3</sup> /hr (500 gpm) per cartridge	Reduced Filter Usage – minimizes product loss, labour, disposal costs, operator exposure, and downtime for filter change-out
Patent Pending Compound Radial Pleat design	• High loading capacity for long life and lower cost filtration
Compact design	<ul><li>Smaller housing minimizes capital expense requirements</li><li>Reduces system footprint</li></ul>
Absolute rating	Reproducible effluent quality throughout the filter's life
• Easy to Use	<ul> <li>No special tools or hardware required for filter change-out – minimizes downtime</li> <li>"Twist to lock" seating mechanism provides positive seal</li> <li>Ergonomically designed handle – facilitates easy cartridge installation and removal</li> </ul>
• FDA compliant	• Compatible in applications requiring direct food contact in food and beverage processing per 21 CFR.

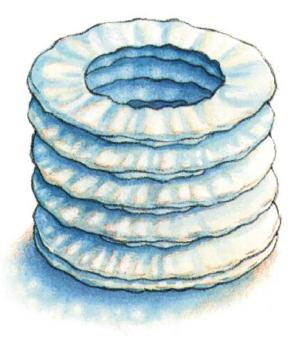
## CUNO<sup>™</sup> High Flow Filter Media

### High Performance Media in an Innovative Design

CUNO<sup>™</sup> High Flow Filters are designed using state-of-theart technology, optimizing both performance and effluent quality to ensure customer satisfaction. The elements use a unique pleat design that results in a high usable filtering surface area per filter.

#### **Radial pleat design**

3M Innovation is at the heart of the CUNO<sup>™</sup> High Flow Filter. A patent pending compound radial pleat design maximizes the usable surface area per filter. Blown microfibre forms the basis of the filter media, which is made to tightly controlled fibre diameter specifications to produce a media with absolute rated particle retention characteristics. Our unique manufacturing process embosses the media to produce a more uniform pleat pattern, which, in turn, allows greater utilization of the media by evenly distributing the fluid throughout the entire filter structure. This results in consistent particle retention in a compact, space-saving design. Compound Radial Pleat design maximizes usable media surface area



#### **Design Features**


The CUNO<sup>™</sup> High Flow Filter contains several features to combine high performance with easy operation.



- A large diameter core allows up to 113 m<sup>3</sup>/hr (500 gpm) through a single filter element.
- An ergonomically designed handle has been designed to facilitate fast and easy insertion and removal without the use of special tools. Cartridges are simply inserted over a built-in guide tube.
- The seating mechanism uses a "twist to lock" design to provide a positive seal.

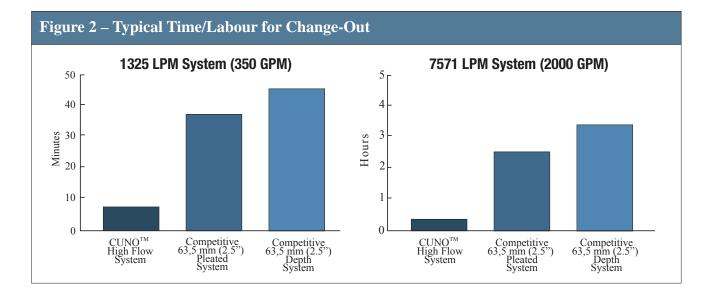
## Filter Comparison

Consider the following benefits of the CUNO<sup>TM</sup> High Flow System over competitive 2.5" (63,5 mm diameter) cartridges in a 1325 lpm (350 gpm) and a 7571 lpm (2000 gpm) system\*:



- The CUNO<sup>™</sup> High Flow System requires 90% fewer cartridges as competitive 2.5" (63,5 mm diameter) cartridge systems for a given flow rate.
- CUNO<sup>TM</sup> High Flow Housings are 33% to 50% smaller than competitively sized housings for a given flow rate.
- Fewer filters and a userfriendly housing design means faster change-outs than competitively sized systems.

\* Comparison assumes fluid viscosity of 1 cP



## CUNO<sup>™</sup> High Flow Filter Specifications and Operating Parameters

#### **Materials of Construction**

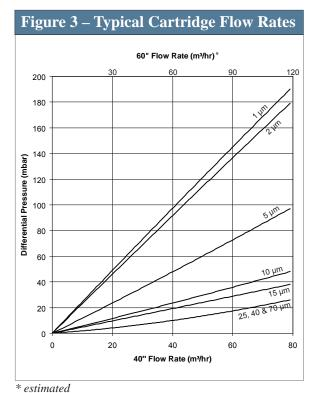
*Filter Media* - Each grade of the CUNO<sup>TM</sup> High Flow Filter is manufactured from melt-blown FDA compliant polypropylene microfibre media, providing high particle removal efficiency with broad chemical compatibility. No adhesives, binders, or silicone are used in the manufacturing process. The raw materials composing these filters are FDA compliant according to CFR Title 21. All support layers and hardware are constructed with polypropylene.

*O-rings* - O-rings are available in a variety of materials to suit your applications, including the standard nitrile, Ethylene Propylene Rubber (EPR), silicone, and fluorocarbon.

<b>CUNO<sup>TM</sup> High Flow Filter Element Specifications</b>							
Parameter	Element Length (nominal)						
r ai ameter	40"	60"					
Removal Ratings (microns)	1, 2, 5, 10, 15, 25, 40, and 70						
Flow vs. Differential Pressure	See Figure 3						
Filter Diameter (cm/inches)	16.5 / 6.5						
Filter Length (cm/inches)         101.6 / 40         152.4 / 60							

<b>Operating Parameters</b>	by Cartridge Length
-----------------------------	---------------------

<b>Operating Conditions</b>	Elements Length (nominal)			
	40"	60"		
Maximum Operating Temperature (°C/°F)	71 / 160			
Maximum Recommended Flow Rate in water @ 21°C/70°F (m <sup>3</sup> per hr / gpm)	80 / 350	113 / 500		
Maximum Forward Differential Pressure	3.4 bar @ 20°C (50 psid @ 68°F)			
Recommended Change-out Differential Pressure	2.4 bar @ 20°C (35 psid @ 68°F)			



Regulatory Status - All component materials of the CUNO<sup>TM</sup> High Flow polypropylene element are listed for food contact per 21 CFR.

Fluid Compatibility					
Chemical	Temperature	Chemical	Temperature	Chemical	Temperature
Acetic Acid 20%	71°C (160°F)	Hydrogen Peroxide	38°C (100°F)	Sodium Carbonate	71°C (160°F)
Alkanolamines	60°C (140°F)	Methyl Ethyl Ketone	21°C (70°F)	Sodium Hydroxide 70%	71°C (160°F)
Ammonium Hydroxide 10%	71°C (160°F)	Mineral Oil	21°C (70°F)	Sulfuric Acid 20%	71°C (160°F)
Bleach 5.5%	49°C (120°F)	Nitric Acid 20%	49°C (120°F)	Sulfuric Acid 70%	71°C (160°F)
Ethylene Glycol	71°C (160°F)	Potassium Hydroxide	60°C (140°F)	Urea	71°C (160°F)

The thermal and chemical resistance data presented in this brochure is for guidance only. Factors such as duration of exposure, fluid concentration, and temperature should also be considered. Thermal and chemical resistance should also be considered when choosing all materials exposed to fluids.

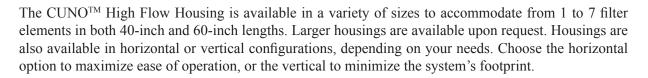


## CUNO<sup>™</sup> High Flow Filter Housings

The CUNO<sup>TM</sup> High Flow Housings are specifically designed to deliver all of the system's benefits in a compact footprint. Housings are available in standard designs, as well as customizable configurations to suit your specific needs. All standard CUNO<sup>TM</sup> High Flow



Housings are designed, manufactured, tested, and code stamped in accordance with ATEX Group II, Category 3, T5 and PED 97/23/EC rated Category I. Stainless steel housing external surfaces are glass-bead blasted for a consistent, easy care finish.



Features		Figure 4 – Typical Housing Flow Rates
Horizontal	Vertical	700 1
ATEX Code design		
• Robust cartridge centre-po plates providing easy acces	st design eliminates bulky support ss to housing internals	3HF40 3HF40 3HF60 3HF60 3HF60 000 000 000 000 000 000 000
• Hinged cover for easy element change-outs	• User-friendly cover lifting device for easy element change-outs	e 500
• Handles liquid at pressures and 121 °C	and temperatures of up to 10 bar	400 400
• Manufactured from 304 or 316L stainless steel for excellent corrosion protection (carbon steel option available in multi-element housing)		Differential Pressure (mba1)
• Available for 40" and 60" element lengths	• Available for 40" element lengths	200
• Upstream and downstream	gauge ports and drains	100
Options		
• Corrosion allowance for ca	arbon steel housing – consult factory	
• Choice of inlet/outlet flang	je size	0 200 400 600 800 Flow Rate (m∛hr)

#### **Housing Specifications**

(mm) 40" 60" 40" 60" Temperatu	re Vent	
	vent	Drain
1HF 220 DN100 DN100 80 113	1/4" ***	1/2" ***
3HF 450 316L SS DN150 DN200 198** 339	1/2"	1"
5HF         500         or 304L SS         DN200         DN250         352**         556**         10 bar	1/2"	1"
7HF         600         DN250         DN300         556         791	1"	2"

\*\*\* Only for Vertical Housings

# Housing Dimensions

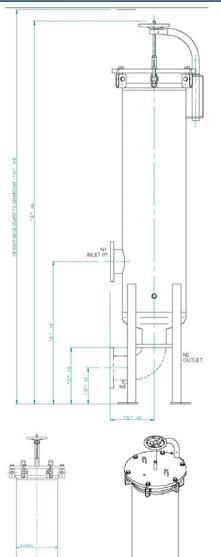
#### **CUNO<sup>TM</sup> High Flow Housing Specifications**

0	
Materials of Construction	<ul><li>316L (1.4404 or equivalent)</li><li>304 (1.4307 or equivalent)</li><li>This applies to materials in contact with the product.</li><li>Other non contact items (including bolts etc.) may vary from this.</li></ul>
Pressure Equipment Directive 97/23/CE Operating Conditions	All vessels have been designed in accordance with the PED 97/23/CE for Group 1 and Group 2 fluids up to a maximum of 10 bar g and 90 degrees C. Restrictions will apply for gas or vapour applications. Please refer to supplier for specific cases.
ATEX 94/9/CE	Group II Category 3 – G&D (Other ratings are possible please refer to vendor)
Recommended Maximum Flow per Cartridge: m <sup>3</sup> /hour	40" – 80 60" – 113 (60" elements are available in horizontal vessel configuration only)

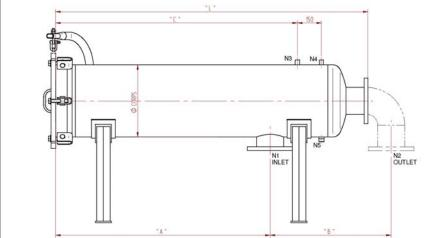
## **CUNO<sup>TM</sup> High Flow Model Housing**

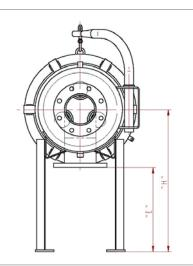
Dimensions (mm)								
Vertical Housing Models (available for 40" cartridges only)								
Model	А	В	С	G	Н	O (option)		
01HBF1V	680	1850	-	200	2900	555		
03HBF1V	1010	2715	400	310	3500	255		
05HBF1V	1115	2815	500	350	3600	300		
<b>07HBF1V</b> 1210 2995 600 410 3700 345								
Horizontal Housing Models								
Model A C E H L B (option								
01HBF1H	1170	-	614	814	1420	345		
01HBF2H	1680	-	614	814	1930	345		
03HBF1H	1340	1510	500	810	1950	755		
03HBF2H	1850	2020	500	810	2500	855		
05HBF1H	1340	1510	550	900	1950	815		
05HBF2H	1850	2020	550	900	2500	905		
07HBF1H	1340	1510	650	1060	1950	865		
07HBF2H	1850	2020	650	1060	2500	955		
Note: All Dimensions approximately for guidance only								

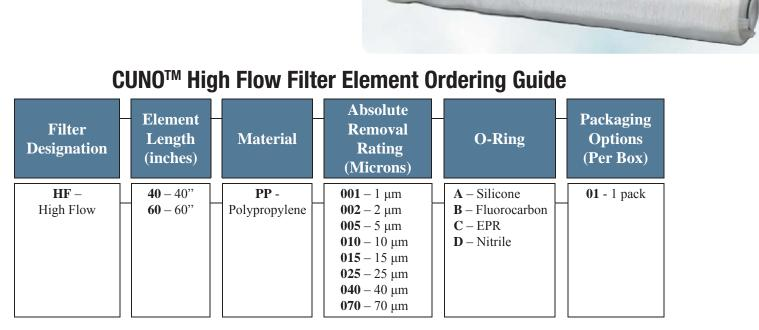
### **CUNO<sup>TM</sup> High Flow Vertical Housing**



## **CUNO<sup>TM</sup> High Flow Horizontal Housing**







## **CUNO<sup>™</sup> High Flow Housing Ordering Guide**

Number of Filter Elements	Model	Closing	Size *	Configuration	Housing Material	Gasket Material	Surface Finish	Connec- tions**	Bottom Outlet	Elbow***
01 03 05 07	HF	B – Bolted	<b>1</b> -40 " <b>2</b> -60 "	H – Horizontal V – Vertical	<b>4</b> -304 L <b>6</b> -316 L	MV – Silicone EP – Ethylene Propylene NB – Nitrile FP – Fluorocarbon	FO - Acid Pickled & Passivated/ Glass Bead Blasted	<b>BP</b> - Flanged (ISO PN16)	<b>D</b> - Bottom	N - None 1 - At 0° 2 - At 90° 3 - At 180° 4 - At 270°

\* 60" Elements are available for horizontal housings only

\*\* Flange size will vary with number of filter elements and element length (refer to table on page 6)

\*\*\* Options 2, 3 and 4 only available on multi-element vertical housings. All others are only available with option N or 1.

Examples: 03 HFB 2 H 6 NB F0 BP D N or 05 HFB 1 V 6 NB F0 BP D N

#### Important Notice

CUNO MAKES NO WARRANTIES, EXPRESS OR IMPLIED, INCLUDING, BUT NOT LIMITED TO, ANY IMPLIED WARRANTY OF MERCHANTABILITY OR FITNESS FOR A PARTICULAR PURPOSE. Since a variety of factors can affect the use and performance of a CUNO<sup>TM</sup> product in a particular application, some of which are uniquely within the user's knowledge and control, user is responsible for determining whether or not the CUNO<sup>TM</sup> product is fit for a particular purpose and suitable for user's method of application. Limitation of Remedies and Liability If the CUNO<sup>TM</sup> product is proved to be defective, THE EXCLUSIVE REMEDY, AT CUNO'S OPTION, SHALL BE TO REFUND THE PURCHASE PRICE OR TO REPAIR OR REPLACE THE DEFECTIVE PRODUCT. CUNO shall not otherwise be liable for loss or damages, whether direct, indirect, special, incidental or consequential, regardless of the legal theory asserted, including, but not limited to, contract, negligence, warranty or strict liability.

#### WARRANTY

Seller warrants its equipment against defects in workmanship and material for a period of 12 months from date of shipment from the factory under normal use and service and otherwise when such equipment is used in accordance with instructions furnished by Seller and for purposes disclosed in writing at the time of purchase, if any. Any unauthorized alteration or modification of the equipment by Buyer will void this warranty. Seller's liability under this warranty shall be limited to the replacement or repaint of manufacture, of any defective equipment or part which, having been returned to the factory, transportation charges prepaid, has been inspected and determined by the Seller to be defective. THIS WARRANTY IS IN LIEU OF ANY OTHER WARRANTY, EITHER EXPRESSED OR IMPLIED, AS TO DESCRIPTION, QUALITY, MERCHANTABILITY, FITNESS FOR ANY PAR TICULAR PURPOSE OR USE, OR ANY OTHER MATTER. Under no circumstances shall Seller be liable to Buyer or any third party for any loss of profits or other direct costs, expenses, losses or consequential damages arising out of or as a result of parts or components incorporated in Seller's equipment but not supplied by the Seller.



3M Europe NV/SA CUNO Division

Hermeslaan 7 1831 Diegem Belgium Phone: +32-2-7224500 Fax: +32-2-7224518 E-mail: infocuno-europe@mmm.com Web site address: www.3m.eu/filtration

For more contact addresses visit our website www.3m.eu/ filtration or www.cuno.com/international.

Data may be subject to change without further notice.

© 3M 2007. All rights reserved.