### IEC Appliance Inlet C14/C18, Screw-on mounting, Front side, Quick-connect







pdf data sheet, html datasheet, General Product Information, Approvals,

Distributor-Stock-Check, Accessories, Detailed request for product

IP54 Connection with 6080





See below:

Weblinks

**Approvals and Compliances** 

#### **Description**

- Panel mount :
- Screw-on mounting, Front Side
- Appliance Inlet , Pin temperature 70 °C , protection class I or II
- Available in black and white

### **Unique Selling Proposition**

- IEC 60320 & IEC 60529
- With sealing: IP54 under load, IP67 towards housing
- Without sealing: IP20

Inlet Connector C14 / C18 also available without seal. The V-Lock cord latching system prevents against accidental removal of the power supply and allows IP54 under load.

# **Technical Data** Ratings IEC Ratings UL/CSA Dielectric Strength Allowable Operation rature Protection against ele shock Panel Thickness S

	10A / 250VAC; 50Hz	Appliance inlet/-outlet	C14 / C18 acc. to IEC 60320-1
	15 A / 250 VAC; 60 Hz		UL 60320-1, CSA C22.2 no. 60320-1
	> 2.5 kVAC between L-N > 3 kVAC between L/N-PE (1 min/50 Hz)		(for cold conditions) pin-temperature 70 °C, 10 A, Protection Class I or II
Tempe-	-25°C to 70°C		
electric	Suitable for appliances with protection class I or II acc. to IEC 61140		
	Screw: max 8 mm		
	Recommended torque max 0.5 Nm		
	PA6, black / white, UL 94V-0		

#### **Approvals and Compliances**

Material: Housing

Detailed information on product approvals, code requirements, usage instructions and detailed test conditions can be looked up in Details about **Approvals** 

SCHURTER products are designed for use in industrial environments. They have approvals from independent testing bodies according to national and international standards. Products with specific characteristics and requirements such as required in the automotive sector according to IATF 16949, medical technology according to ISO 13485 or in the aerospace industry can be offered exclusively with customer-specific, individual agreements by SCHURTER.

#### **Approvals**

The approval mark is used by the testing authorities to certify compliance with the safety requirements placed on electronic products. Approval Reference Type: 6080

Approval Logo	Certificates	Certification Body	Description
10	VDE Approvals	VDE	Certificate Number: 40011871
c <b>FL</b> °us	UL Approvals	UL	UR File Number: E96454
<b>(W)</b>	CCC Approvals	CCC	CCC Certificate Number: 2022180204032911, 202218020403405

### **Product standards**

Product standards that are referenced

Organization	Design	Standard	Description
<u>IEC</u>	Designed according to	IEC 60320-1	Appliance couplers for household and similar general purposes
(N)	Designed according to	UL 60320-1	Standard for Attachment Plugs and Receptacles
CSA Group	Designed according to	CSA C22.2 no. 60320-1	General Use Receptacles, Attachment Plugs, and Similar Wiring Devices

#### **Application standards**

Application standards where the product can be used

Organization	Design	Standard	Description
<u>IEC.</u>	Suitable for applications acc.	IEC/UL 62368-1	Audio/video, information and communication technology equipment - Part 1: Safety requirements

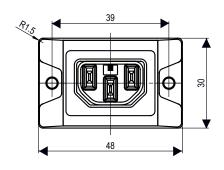
### Compliances

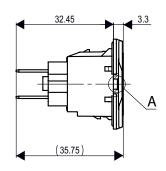
The product complies with following Guide Lines

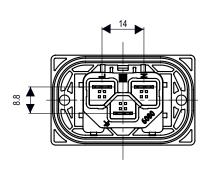
The product complies v	with following Guide Lines		
Identification	Details	Initiator	Description
C€	CE declaration of conformity	SCHURTER AG	The CE marking declares that the product complies with the applicable requirements laid down in the harmonisation of Community legislation on its affixing in accordance with EU Regulation 765/2008.
UK CA	UKCA declaration of conformity	SCHURTER AG	The UKCA marking declares that the product complies with the applicable requirements laid down in the British Amendment of Regulation (EC) 765/2008.
ROHS	RoHS	SCHURTER AG	Directive RoHS 2011/65/EU, Amendment (EU) 2015/863
<b>©</b>	China RoHS	SCHURTER AG	The law SJ / T 11363-2006 (China RoHS) has been in force since 1 March 2007. It is similar to the EU directive RoHS.
REACH	REACH	SCHURTER AG	On 1 June 2007, Regulation (EC) No 1907/2006 on the Registration, Evaluation, Authorization and Restriction of Chemicals 1 (abbreviated as "REACH") entered into force.
<b>V</b> -Lock		SCHURTER AG	V-Lock system are based on a matching plug-dose combination. The connector is equipped with a notch intended for use with the latching cordset. The cord latching system prevents against accidental removal of the cordset.

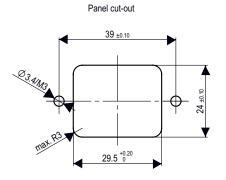
# Dimensions [mm]

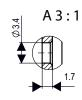
C14 with sealing

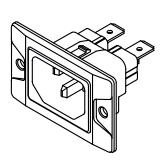




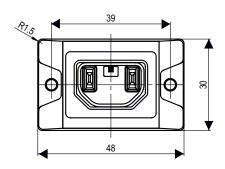


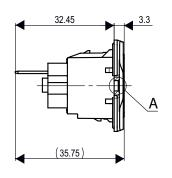


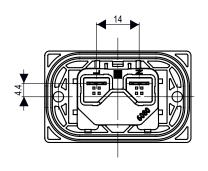


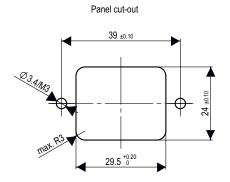


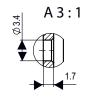
### C18 with sealing

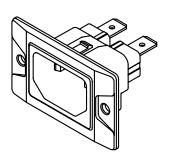












### **All Variants**

Protection Class	Terminals L / N	Terminal Ground	Color	Ingress Protection	Config. Code	Order Number
1	QC 6.3 x 0.8 mm	QC 6.3 x 0.8 mm	black	With sealing IP54 / IP67	6080-111-0000-00	3-134-880
II	QC 6.3 x 0.8 mm	-	black	With sealing IP54 / IP67	6080-110-0000-00	3-134-881
I	QC 6.3 x 0.8 mm	QC 6.3 x 0.8 mm	white	With sealing IP54 / IP67	6080-111-0001-00	3-134-902
II	QC 6.3 x 0.8 mm	-	white	With sealing IP54 / IP67	6080-110-0001-00	3-134-903
1	QC 6.3 x 0.8 mm	QC 6.3 x 0.8 mm	black	Without sealing IP20	6080-111-1110-00	3-137-731
II	QC 6.3 x 0.8 mm	-	black	Without sealing IP20	6080-110-1110-00	3-137-752
I	QC 6.3 x 0.8 mm	QC 6.3 x 0.8 mm	white	Without sealing IP20	6080-111-1111-00	3-137-753
II	QC 6.3 x 0.8 mm	-	white	Without sealing IP20	6080-110-1111-00	3-137-754

Most Popular.

Availability for all products can be searched real-time:https://www.schurter.com/en/Stock-Check/Stock-Check-SCHURTER

Packaging unit

20 Pcs

# **Accessories**

Description



#### **Mating Outlets/Connectors shuttered**

Category / Description



#### Connector Overview complete

4783 Mounting: Power Cord, 3 x 1 mm <sup>2</sup> /	3 x 18 AWG, Cable, Connector: IEC C13
--	---------------------------------------

4783





SC54C13KS, Overview, V-Lock cord retaining, diverse Connector IEC C13, diverse, black	SC54C13KS	
VAC13KS, Overview, V-Lock cord retaining, diverse Connector IEC C13, diverse, black	VAC13KS	
VAC17KS, V-Lock cord retaining, diverse m, Connector IEC C17, diverse, black / grey / white	VAC17KS	