



Construction

Motec camera system for construction equipment

More safety, fewer accidents



Motec:

Heavy-duty camera monitoring solutions

Whether in the construction industry, in goods traffic, industry, logistics or agriculture - Motec has been one of the leading manufacturers of high-quality and intelligent camera monitoring systems for mobile applications for

Our strong points: Camera monitoring systems meeting all requirements of heavy-duty vehicles and mobile machinery used in construction. Their rugged design guarantees a long service life in rough conditions. Its flexibility allows the adaptation to a variety of vehicles and associated visual problems. The open interfaces enable a comprehensive integration into the vehicle's

electronic system and interconnection with currently installed systems. Quality "Made in Germany".

You are using your equipment for the first time? Motec can help you; we are flexible and a reliable partner. Our development, production, and service procedures are at OEM level and are compliant with current industry standards. Renowned international vehicle, machine, and system manufacturers have been relying on our systems and components for years and trust in our expertise to finding always a solution.

Content 26 29

Motec camera monitoring system for construction machines

Motec camera monitoring systems ensure that the operators of large and complex construction machines and vehicles are able to move them safely and more efficiently. Thanks to the ultra-rugged and strong heavy-duty cameras, the operator can early detect people and objects in the machine's danger zone. Thus, Motec camera systems do their part in complying with the requirements of the Machinery Directive 2006/97/ EC. For diggers and front-end loaders in particular, the Motec camera monitoring systems meet the visibility requirements defined in ISO 5006 and ISO 16001 - protecting lives, avoiding accidents, and saving money.


This brochure contains a presentation of our selection of possible system solutions for your applications.

Technical Service - Guaranteed Fast Support

Top quality includes top service. You have technical questions or face challenges? We will assist you. Our sales and engineering departments work hand in hand. Your benefit: Efficient communication and no red tape. Our service engineers know what you need. They understand your processes, they find a solution quickly.

Hotline

Phone +49 6433 9145-9888 Fax: +49 6433 9145-9877 service@motec-cameras.com



Mature and rugged system components

Heavy-duty cameras

- Robust and resilient
- Resistant to high-pressure cleaners
- Modern camera engineering
- Available in modules
- Automatically controlled camera heating

Heavy-duty monitors

- Top workmanship
- Easy to install
- Digital technology for superior image quality

Rugged cables and plugs

- More than 800 cables and plugs avail-
- In-house cable assembly
- Individual customisation
- Any connection possible
- High quality of material mixture

Heavy-duty camera	mo
	F

Heavy-duty camera monitoring	ng solutions	2-3
Front-e	end loaders	4-5

Crushers a	nd riddles	6-7
	Diggers	8-9

	00	
าต	equipment	10-1

Diggers and material handling equipment Concrete pumps 12-15

16-17 **Agitating Iorries**

Tunnelling machines 18-19

Horizontal boring machines 20-21

22-23 Lattice boom crawler cranes

Telescopic cranes 24-25

Slewing tower cranes 26-27 Derricking jib cranes 28-29

30-31 Mobile harbour cranes and material handling equipment

Container and ship-to-shore cranes 32-33

> Spreaders 34-35

Reach stackers 36-37

38-39 Ship cranes Offshore cranes 40-41

Floating dredgers 42-43

Cameras 44-45

Monitors 46-47 Control units 48-49

Radio systems 50-51

Cable assemblies 52-53

Other system solutions Legal notice



Front-end loaders

Rear-space monitoring in loading mode

Reversing front-end loaders is dangerous due to the size of the vehicle and the very limited visual range of rear mirrors. Mirrors vibrate during movement, become dirty in poor weather and distort the real picture. Hence, the risk of "driving blind". Camera monitoring systems assist the driver by displaying crystal clear images of the blind areas on the monitor and enabling him to survey the entire working area at one glance.

Ergonomic, efficient, and cost-saving working is ensured; that is, no twisting the upper body; fluid and fast working and no damages to people, material, or the machine.










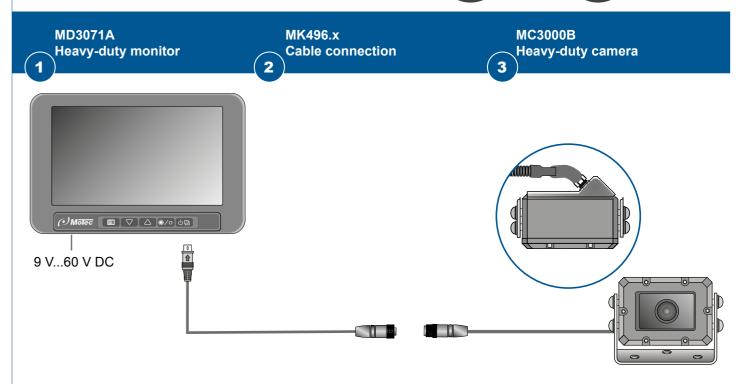
Front-end loader with the MD3071A heavy-duty monitor for rear-space monitoring. The display provides a crystal clear representation of the camera images.

Front-end loader with MC3000B heavy-duty monitor at the rear for rear-space monitoring.





EXAMPLE: Front-end loader






Crushers and riddles

Controlling the filling level and avoiding material build-ups

Efficiency is the keyword for complex crusher systems. Overload due to material build-up interrupt the crushing operation and cause delays and, ultimately, higher costs. Camera monitoring systems combined with digital radio prevent an overload of the machines

Up to 10 parallel-running systems allow high flexibility, in particular in the adaptation of crusher systems switched in sequence. The robust MVRD1000 sender/receiver system provides the drivers of front-end loaders and diggers with a simultaneous camera image of the situation at the crusher or riddle. Material build-ups of foreign matter in the feed hopper are detected early.

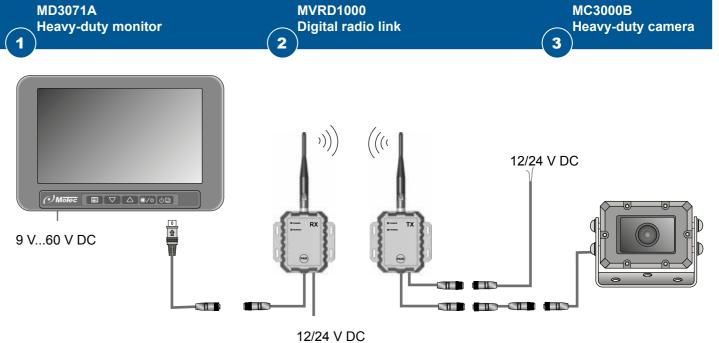






Timely intervention before material buildups ensures smooth operation.







Diggers

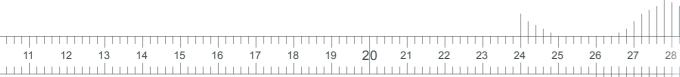
MVS 270° Visibility and load monitoring

Knocked-down markings, material damage and injuries are regrettably very common at construction sites due to the limited visibility in digger cabins. The MVS 270° system provides the operator with unrestricted view of the sides and the space behind his machine. A further camera at the excavator arm monitors the equipment and the collected load.

Ergonomic, efficient, and cost-saving working is ensured; that is, no twisting the upper body; fluid and fast working and no damages to people, material, or the machine.











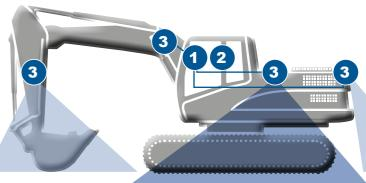




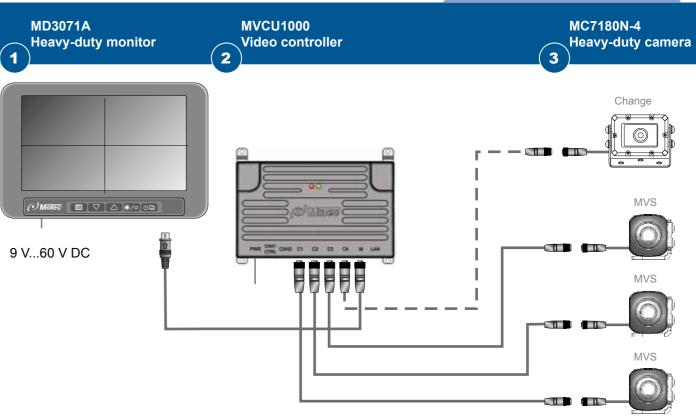




Load monitoring with the MC7180 heavy-duty camera.



EXAMPLE: Digger





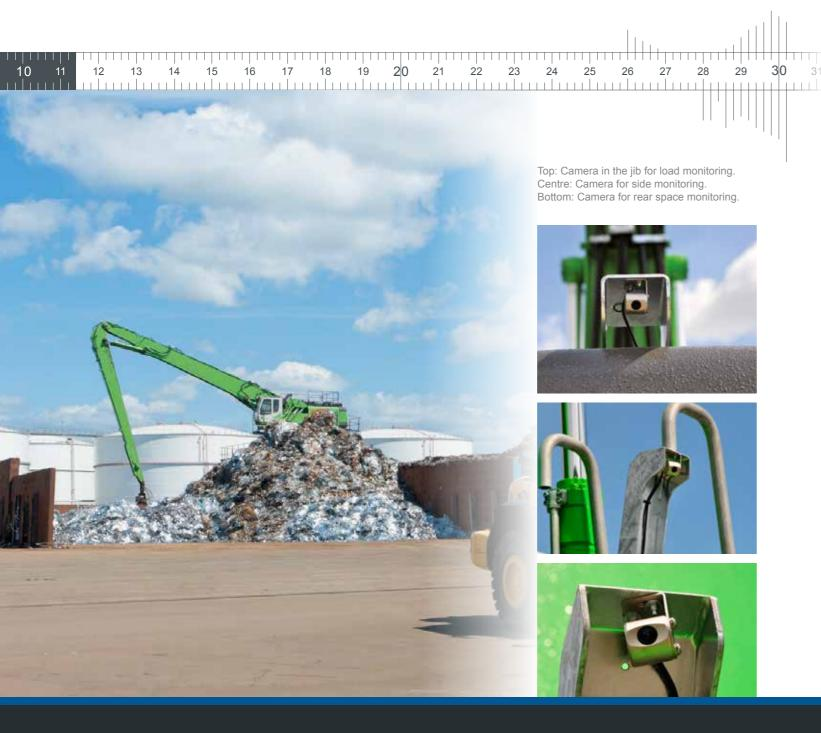
Diggers and material handling equipment

Rear, work space and side space monitoring

Diggers and material handling equipment are large and view-obstructing vehicles requiring the unconditional attention of the operator when moving in the work area. Thanks to a flexible camera and monitor system, blind areas are captured and made visible for the operator. The operator can see up to 4 images on one monitor at a glance – without taking his eyes off the mirrors.

Ergonomic, efficient, and cost-saving working is ensured; that is, no twisting the upper body; fluid and fast working and no damages to people, material, or the machine.









Concrete pumps

Rear space monitoring during operation

The arrival, manoeuvring and precise placement of concrete pumps on a construction site has many hazards. Dangers and costs can be avoided by using a camera and monitor system.

Thanks to the 7"monitor, the operator can always observe the rear manoeuvring space without losing sight of the two outside mirrors. No twisting of the upper body or an additional signaller required.






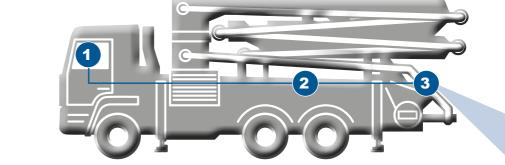


Fast and precise placement of the concrete pump.

Motec MC3000B camera at the rear of a concrete-mixing truck.



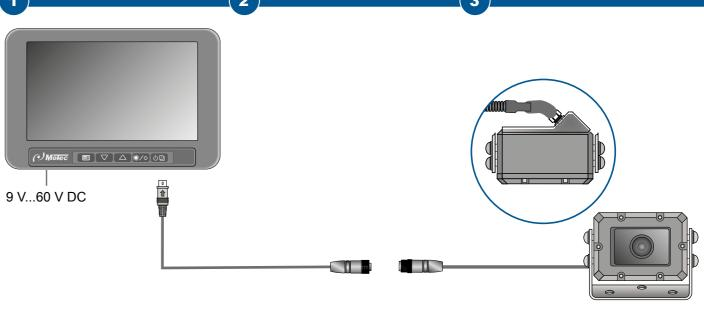




EXAMPLE: Concrete pump

MD3071A Heavy-duty monitor MK496.x **Cable connection**

MC3000B Heavy-duty camera





Concrete pumps

360° panoramic surveillance

The movement of large concrete pumps is not just dangerous on construction sites but also on public roads. Thanks to 360° panoramic surveillance system, the operator must only focus on his 7" monitor when manoeuvring the vehicle. At one glance, he can see the entire vicinity of his vehicle.

Using visual and acoustic signals, connected ultrasound sensors actively alert the driver of obstacles and hazards, in particular during right turns in public traffic. Sketched-in overlays simplify the placement of supports.









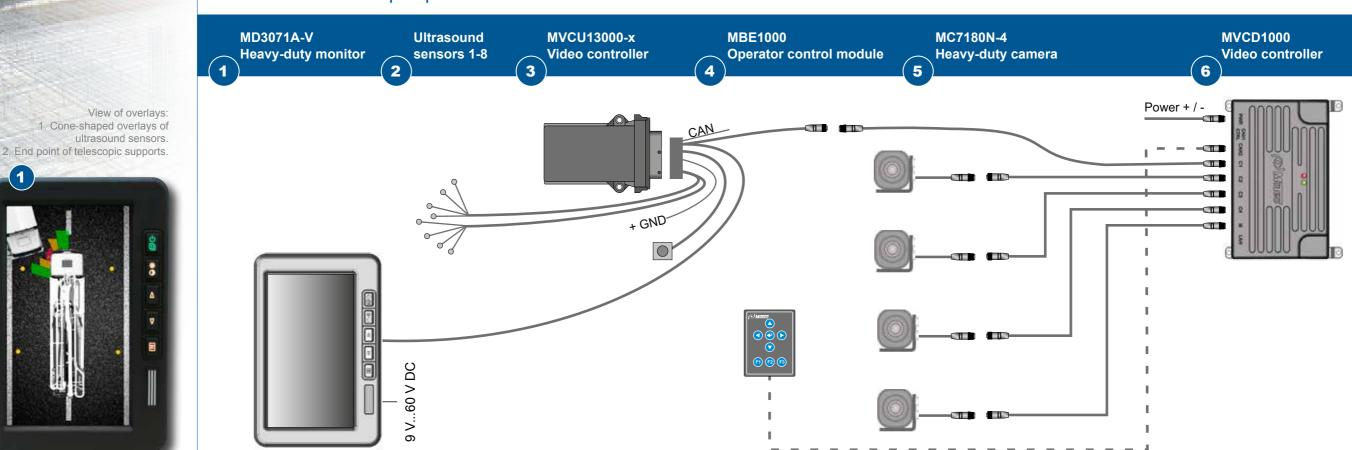


Putzmeister concrete pump truck with front camera, ultrasound and radar sensor, side monitoring and rear space monitoring.





EXAMPLE: Putzmeister concrete pump





Agitating Iorry

Secure and fast approach of the filling hopper

Reversing agitating lorries is dangerous as the driver is unable to see the rear space – not even with mirrors. Camera and monitor systems display blind spaces and allow the driver to fully observe the space in the rear.

Thanks to the 7" monitor, the operator can always observe the rear manoeuvring space without losing sight of the two outside mirrors. No twisting of the upper body or an additional signaller required.



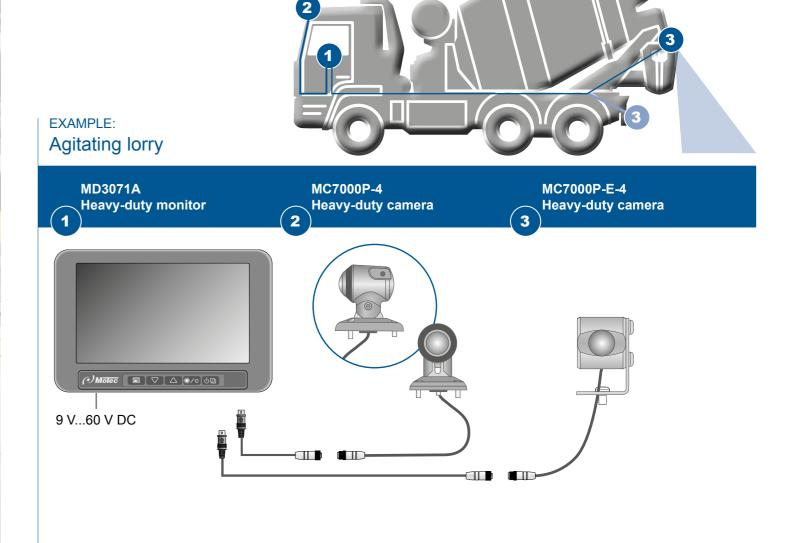




Precise approach of the filling hopper.

Motec MC7000P-E-4 heavy-duty camera for monitoring the filling unit.







Tunnelling machines

Pressure lock and material transport in sight

Camera and monitor systems are particularly suitable to survey blind and dangerous areas and instruments. Cameras are used at many locations in large drilling machines, for example, at pressure locks, milling and drilling tools or when removing material.

Thanks to a video signal amplifier, crystal clear images are transmitted from deep down in the earth. Potential problems in the process are signalled in a timely manner.








EXAMPLE:


Tunnelling machine

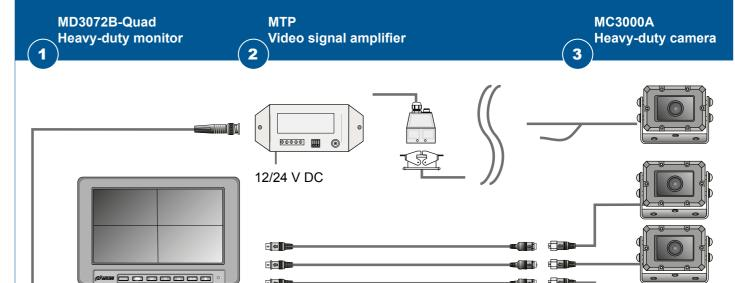
12/24 V DC

Tunnelling machine at work: Break-through of the drilling head with its rotating bits.

Motec camera monitoring systems can be flexibly applied, in microtunneling for example.









Horizontal boring machines

View of thread support and receiving pit

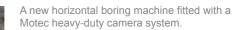
Camera and monitor systems at horizontal boring machines are specifically used in areas with poor visibility or none at all as the bores may be several hundreds of metres long with the receiving pit being quite distant.

By using camera and monitor systems, the operators of horizontal boring machines can remotely observe the boring tools and the receiving pit. Any disturbances of the work sequence and in the boring process itself are noted in good time.







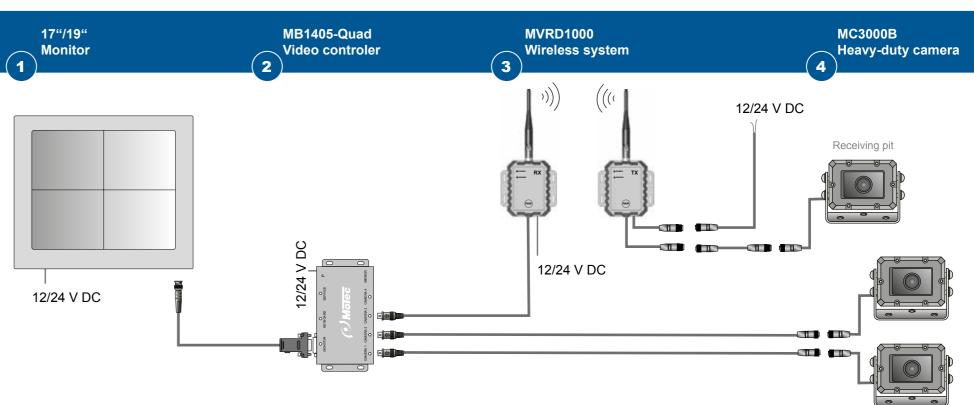


The drill head is composed of screwed boring tool segments. This design ensures the required flexibility for the entire drill string.











Lattice boom crawler cranes

Load hook, winch and route monitoring

Machine downtimes due to collision or slack cable formation cause unnecessary expenditures in time and money. Camera and monitor systems boost efficiency and reliability of the work processes and reduce costs.

Thanks to the motor zoom camera, the operator never loses sight of the load hook. Additional cameras can be connected to monitor the route and the winch. The quad monitor displays all images simultaneously, enabling the driver to see all danger zones at any given time.






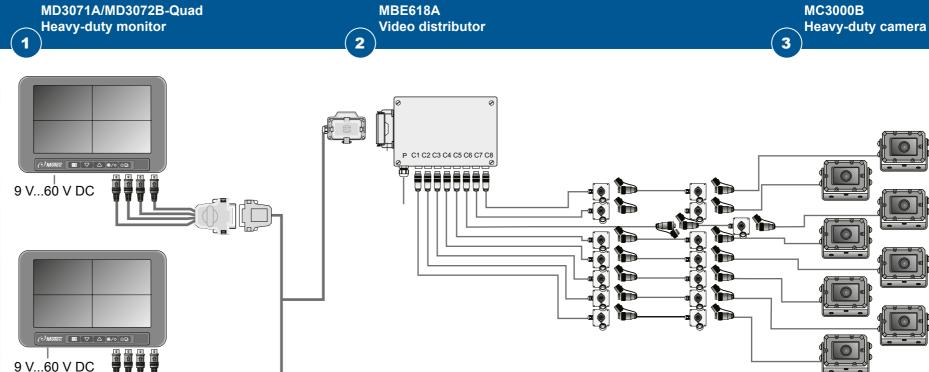
EXAMPLE:



Right: Mounted MC3000B for winch monitoring.









Telescopic cranes

Safely moving loads

Telescopic cranes frequently operate beyond one's field of vision, making the operator dependent on signals by colleagues. By using a camera and monitor system and a special motor zoom camera with pendulum mounting at the telescopic boom, the operator can act without needing a signaller and, furthermore, has an unrestricted and constant view of the load.


One or two additional heavy-duty cameras increase safety when starting or manoeuvring the equipment.

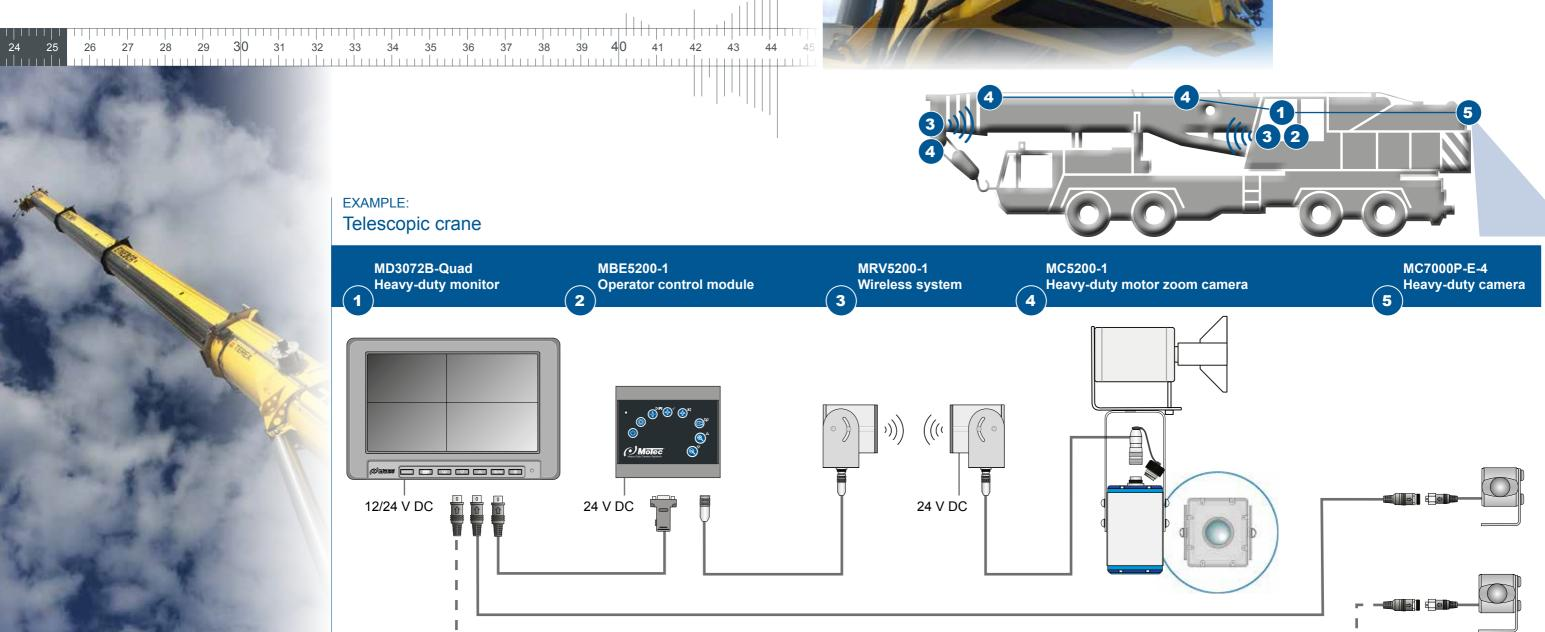




An all-terrain telescopic crane fitted with a Motec camera and monitor system.

MC7000P-E-4 rear view camera.







Slewing tower cranes

Moving loads – safely and without damage

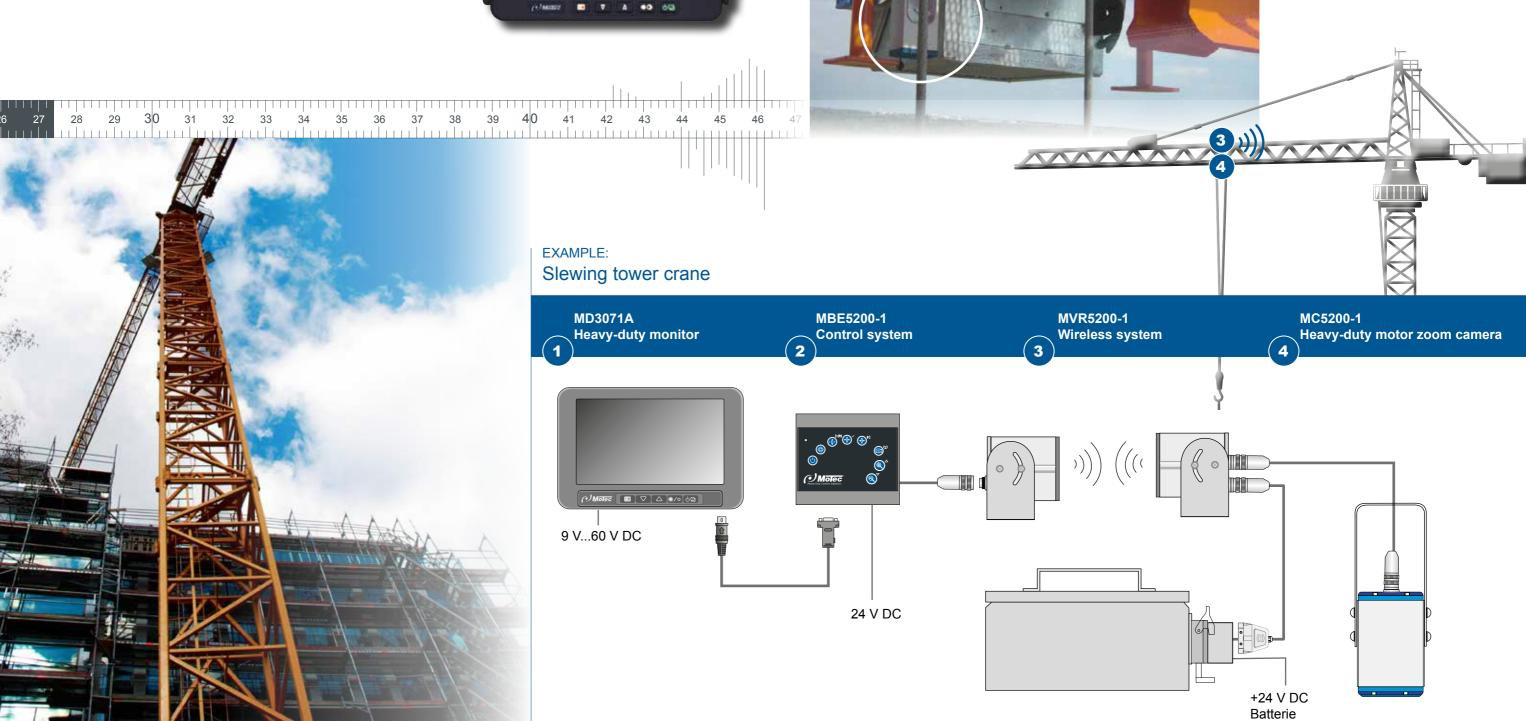
Operators of slewing tower cranes frequently work at extreme heights and depend on radio or special signals to safely control the boom.

By using a camera and monitor system and a special motor zoom camera with pendulum mounting at the telescopic boom, the operator can act without needing a signaller and, furthermore, has an unrestricted and constant view of the load, the steel rope and colleagues working within the slewing zone of the boom.





Detail view of a top-slewing tower crane with cabin. The motor zoom camera and the radio transmitter are mounted at the crane carriage.





Derricking jib cranes


The load always in sight

Operators of of slewing tower cranes are far removed from the load they move and are dependent on signals by colleagues.

By using a camera and monitor system and a special motor zoom camera, the operator can act without needing a signaller and, furthermore, has an unrestricted and constant view of load and destination.

Due to the adjustable setting angle of the jib, the crane requires that the holder be flexible. Thanks to a pendulum mounting concept, the camera will always be vertical.







Motor zoom camera at a jib.

The pendulum mounting allows the camera to adapt to the jib's tilt angle.





Mobile harbour cranes and material handling equipment

CAN bus-controlled MVCU1500 video control unit

The demands on mobile harbour cranes and material handling equipment are very high. They must work quickly and without causing damage, despite poor visibility and, sometimes, with little space to manoeuvre. Under such conditions, the crane operator must not lose sight of the hooked load, distances to the ship's hull, the position of other containers and objects and, where required, the rear space.

An intelligent and expandable camera and monitor system optimally supports the crane operator in these issues and thus ensures efficient and cost-saving operations.



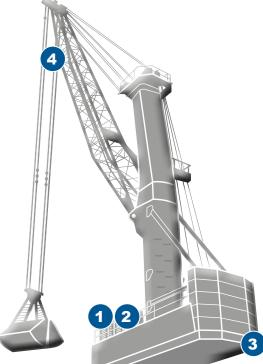
MD3100






MC3000B

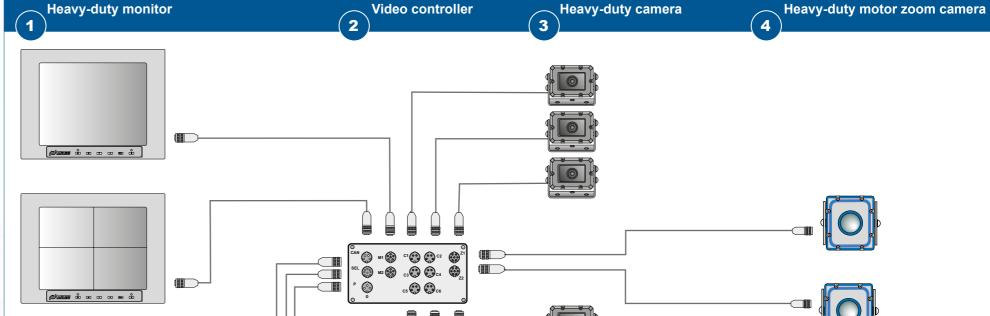
Motec camera and monitor systems used in load monitoring in container, general cargo and bulk handling.



MC5200-1







MVCU1500



Container and ship-to-shore cranes

View on the travel path during container handling

The restricted field of sight of a crane operator for container and ship-to-shore handling equipment greatly raises the risk of a collision with people, lorries or other objects. An intelligent camera and monitor system with video control unit surveys the travel path in both directions and simultaneously displays up to 4 camera images on a single monitor.

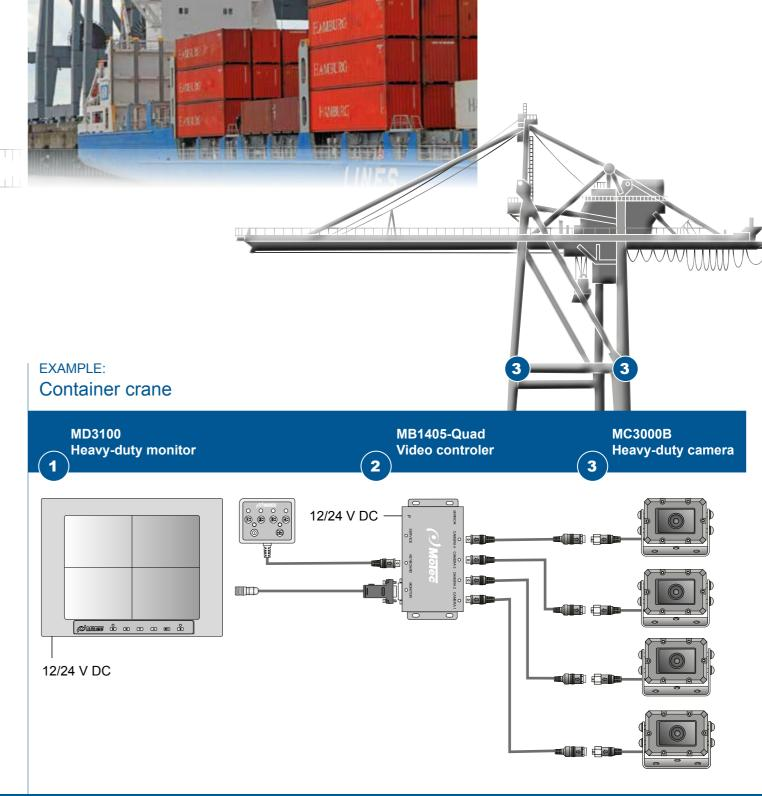
The crane operator sees the travel path area and load in one direction of view . Dangerous situations can be seen early without twisting the upper body ensuring an ergonomic, efficient and cost-saving operation.







Rail-bound mobile harbour crane handling containers.






Spreaders


View on the load during container handling

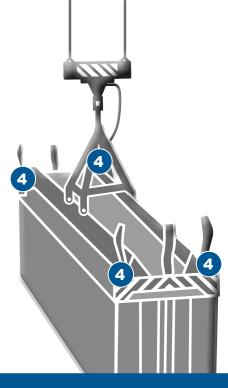
Dock charges in the harbour are very high, making time a key factor in container handling. A camera and monitor system support efficient operation. Thanks to the rugged cameras at the spreader, the containers are securely and quickly picked.





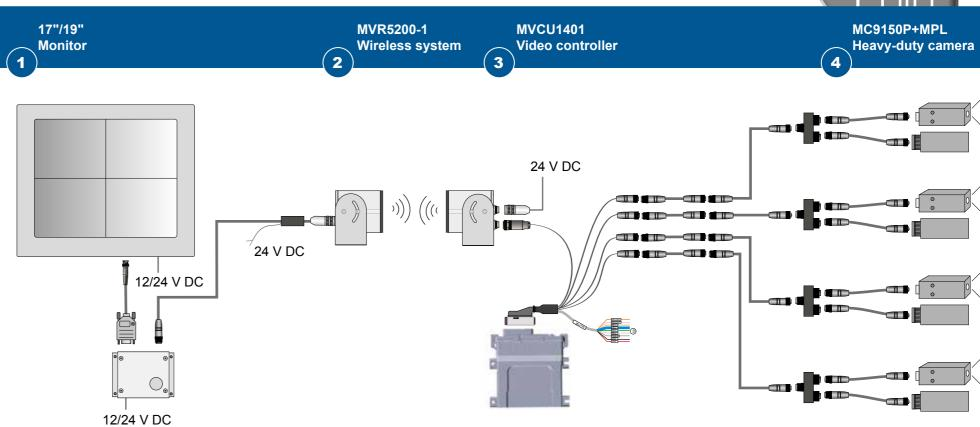
Container bridge with spreader. Twistlock cameras help in centring the spreader during positioning on the container.







EXAMPLE: Spreader





Reach stackers

Twistlock monitoring and manoeuvring aid during container handling

Dock charges in the harbour are very high. Hence, the key factor in container handling is time. A camera and monitor system for twistlock monitoring supports efficient working processes and secure container positioning. An additional camera in the vehicle rear allows for a view of the rear space.

If required, all images are displayed on one monitor. Twistlocks, load and rear space are in the operator's direction of view ensuring an ergonomic, efficient and cost-saving operation.









Top: Twistlock camera.

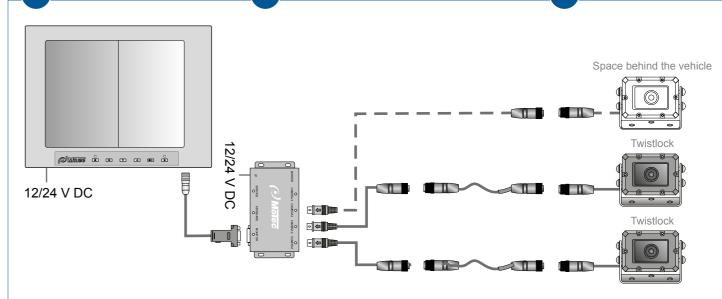
Bottom: Motec rear camera – very important for the highly agile reach stackers.





Heavy-duty monitor

MB1405-Quad Video controler MC3000B-4 Heavy-duty camera






Ship cranes

Quick and safe material handling

Dock charges in the harbour are very high. Hence, the key factor in material handling is time. Camera and monitor systems support efficient working processes. Thanks to a motor zoom camera, the crane operator can constantly observe the loads even when they are placed in the hull. The zoom feature allows monitoring the danger zone during slewing.






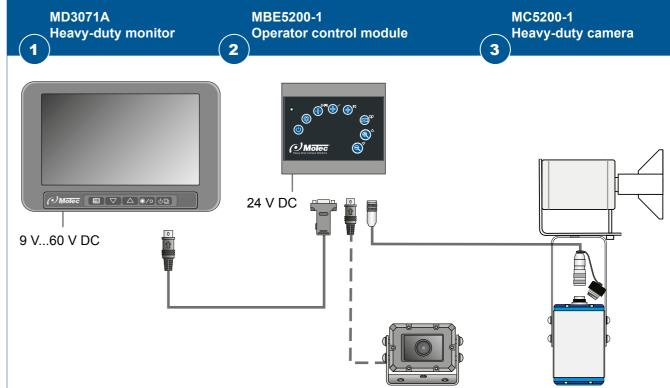




Container handling with twistlock cameras increases the efficiency of ship cranes.



EXAMPLE: Ship crane





Offshore cranes

Safe material handling in explosion-protected areas

Offshore cranes are often subject to particular safety requirements. For them to efficiently and safely operate on high seas, they must be fitted with suitable equipment such as an EX-protected heavy-duty camera.

Expensive downtimes due to incorrect reeling in and out, slack cable formation or diagonal tension of the cable can thus be avoided.






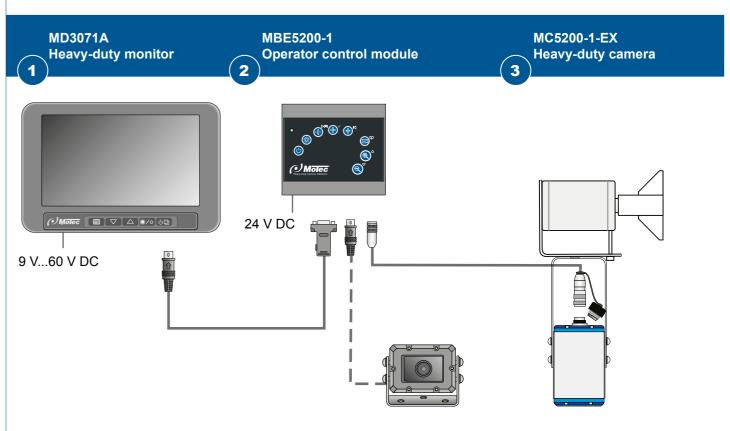




Offshore structure on open sea. Camera and monitor systems provide more precision in crane movements.



EXAMPLE: Offshore crane





Floating dredgers

Special solutions for offshore applications

The demands of floating dredgers on a camera and monitor system are high with regard to system complexity and material strength. All system components are individually adapted and matched for the specific requirement.

Special cables are used to send the images monitoring the lifting unit, the spiral drill, the engine chamber and the anchoring to one or several monitors. Safe and efficient operation is thus assured.

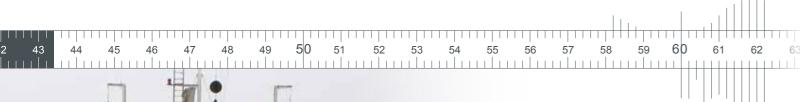




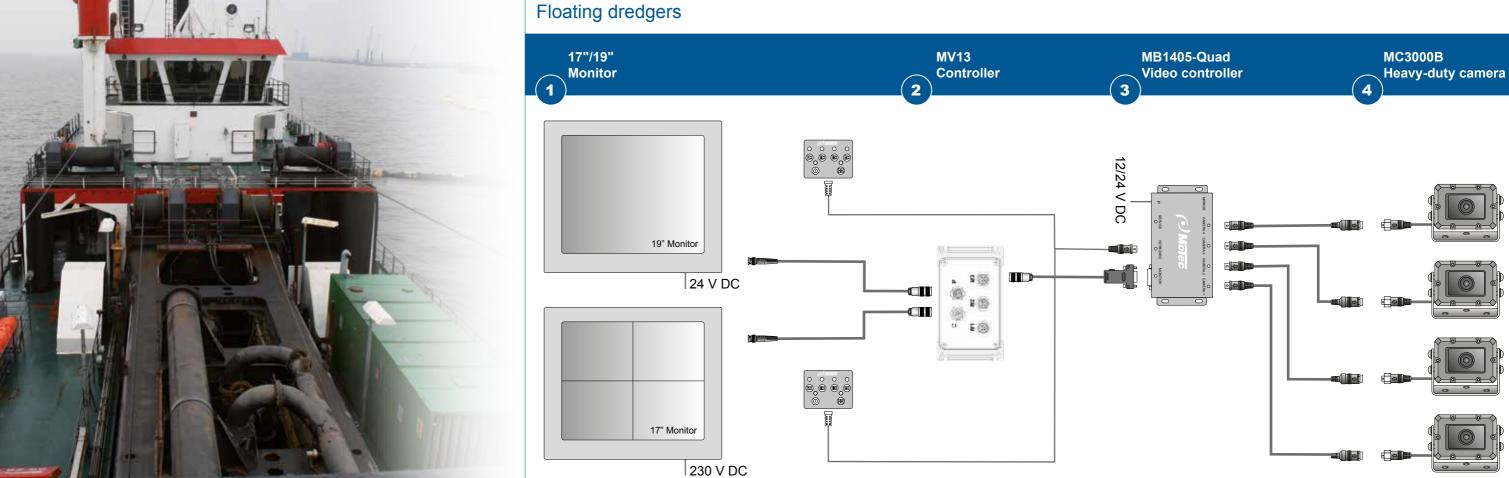


Stationary "Pirate X" cutter suction dredger off the coast of Lower Saxony. Fitted with a Motec camera and monitor system for monitoring cable winch winding, for example.











Cameras for construction equipment and vehicles

Overview



MC3000B **Heavy-duty camera**

The robust MC3000B reliably deals with visibility issues in daily heavy-duty operation. Thanks to its anodised and varnished aluminium housing, it defies even extreme weather and ambient conditions. The numerous available angles of view and plug-in connections offer a wide spectrum of applications in utility vehicles and mobile machinery.

MC5200 **Heavy-duty camera**

The MC5200 heavy-duty motor zoom camera has been developed specifically for load monitoring on cranes. Modern video module technology returns sharp, high-contrast images and allows zooming to 216x. Operation of the camera is simple, thanks to the Motec system bus (MSB).

Features:

- . Housing made of machined aluminium
- . Automatically-controlled camera heating
- . Supreme shock- and vibration-resistance
- . Automatic brightness adjustment
- . Energy-efficient automotive CMOS sensor
- . 20°, 40°, 70°, 90°, 100° and 115° horizontal angle of view (other angles upon request)
- . Waterproof if submerged in water or subjected to high-pressure cleaners (IP68 and IP69K)
- . Salt mist resistant

Features:

. Permafrost-capable to -60°C

- . Housing made of machined aluminium
- . Supreme shock- and vibration-resistance
- . Sharp, high-contrast images
- . Automatic brightness adjustment
- . 18x optical zoom, 12x digital zoom
- . Horizontal angles of view from 1.6°to 47.5° degrees
- . Automatically-controlled camera heating
- . Motec system bus (MSB)
- . Highest protection class IP69K

MC7000P **Heavy-duty camera**

The MC7000P has been developed specifically for lateral space, mirror-replacement and the surveillance of work areas. The compact design enables a multitude of applications.

The rugged and weather-proof housing from plastic or aluminium allows its use in extremely severe environments.

Features:

- . State-of-the-art image electronics (CMOS image sensor)
- . High shock- and vibration-resistance
- . Fast adaptation to ambient lighting
- . Sharp, high-contrast images
- . Highest protection class IP69K

MC7180N **Heavy-duty camera**

The MC7180N-4 panorama camera is the ideal camera for heavy-duty 270°-/360° viewing systems.

The 180° angle of view and the small design enable adaptation to very different vehicle and visibility situations. But as a single camera, the MC7180N-4 is also suitable for heavy-duty applications requiring housings resistant to high-pressure cleaners.

Features:

- . Resistant to high-pressure cleaners (IP69K)
- . Operating and storage temperature -40 °C to +85 °C
- CMOS 1/3.6" image sensor with sensor resolution H 672 x V 492 pixels
- . 180° horizontal viewing angle

MC9150P **Heavy-duty camera**

The design of the MC9150P has been specifically developed for use as reach stacker or stacker camera. Thanks to its rugged design and pinhole lens, it is protected from impact and lens damage.

Mounting the camera on the fork back and its 50° angle of view allow direct sight on both fork tines.

- . State-of-the-art image electronics (CMOS image sensor)
- High shock- and vibrationresistance
- Optimal images even at low light
- Pinhole lens (3 mm)
- . Highest protection class IP69K



Monitors for construction equipment and vehicles

Overview



MD3071A Heavy-duty monitor

The design and the integrated functions of the robust heavy-duty MD3071A monitor allow for a multitude of applications such as vertical and horizontal versions in an MVS system. The display returns crystal-clear images even under severe environmental conditions. Software updates ensure that the monitor is always state-of-the-art and thus perfect for future needs.

Features:

- . 7" monitor (17.8 cm diagonal)
- . PAL/NTSC video system
- . Supply voltage 9 V to 60 V DC
- Up to 2 cameras and an additional external video controller (for up to 4 additional cameras) can be connected
- . Auto dimmer function
- . Illuminated keyboard
- . Deep light protection cover (impact-protected) as standard
- . Made in Germany

MD3072B-Quad Heavy-duty monitor

Up to 4 camera images can be simultaneously displayed on the MD3072B-Quad with built-in video control unit. The integrated menu function and control cable for the automatic control of the connected cameras allow fast image changes.

. 7" monitor (17.8 cm diagonal)

. Instant connection of up to 4

Split screen (display of up to 4

. Manual or automatic camera

. Image mirroring (by camera)

. High shock- and vibration-

. Built-in video control unit

video sources at the same time)

Features:

cameras

selection

resistance

MD3074A-Quad Heavy-duty monitor

The MD3074A-Quad is a rugged heavy-duty monitor with degree of protection IP65 (proof against water splash). Simultaneous display of 4 camera images, including interval-controlled image-feed change.

Features:

- . 7" monitor (17.8 cm diagonal)
- . Instant connection of up to 4 cameras
- . Image mirroring
- . Water-tight and suitable for cold storage monitoring
- . Split screen (display of up to 4 video sources at the same time)
- . Horizontal image mirroring can be configured separately
- . Interval-controlled image feed change possible
- Heated panel smooth image display event at low temperatures

MD3100 Heavy-duty monitor

The MD3100-20 is fitted with a 10" display and is thus suitable for the simultaneous display of multiple camera images. A powder-coated metal housing with the front meeting the requirements of IP54 allow industrial applications.

Features:

- . 10.2" monitor (25.9 cm diagonal)
- . Picture-in-picture (PIP) display
- . Sturdy metal housing
- . Front side degree of protection IP54
- . For ultra-severe environmental conditions
- . Power supply via MVCU

17" TFT monitor

Thanks to its large diagonal, the TFT17 monitor permits the representation of complex image combinations as they frequently occur in industrial and stationary applications. Because of its high resolution, this 17" monitor with front-side degree of protection IP65 returns detailed and sharp images.

- . 17" monitor (43.2 cm diagonal)
- . Industrial and stationary applications
- . Rugged and strong metal housing
- . Front side degree of protection IP54



Control and operating units for construction machinery and vehicles Overview



MB1405-Quad Video controller

The MB1405-Quad operating unit enables the simultaneous display of up to 4 camera images in the so-called quad-split mode.

The supplied remote control is used to manually switch between the different camera images. Automatic control of all cameras and the image-splitting function is also possible.

Features:

- Integrated split & quad function:
 Display of up to 4 camera images
- . Selection of the camera to be activated via control leads or operator control module
- Power supply of TFT monitor and 4 heavy-duty cameras
- . Separate setting of image mirroring
- . Automatic trailer detection of articulated trains

MBE5200-1 Operator control module

All functions of the MC5200-1 motor zoom camera can be conveniently operated with the MBE5200-1 operator control module.

The module also offers an expansion option for connecting an additional fixed focal length camera.

Digital control of the motor zoom

camera and the crane wireless

. Heavy-duty camera via input 2

. Functions may be controlled via

Connection of a second monitor

Features:

system

possible

external signals

MVCU1500 Video controller

Whether split, quad or picture-in-picture (PIP) – the operator can individually select the required representation. Every camera may be controlled via freely programmable control leads or CAN bus.

Features:

- Connection of up to 6 heavy-duty cameras, 2 motor zoom cameras and 2 monitors
- . Freely programmable image representation
- . Integrated power supply
- . Diagnostic and fault memory
- . Individual OSD output

MVCU1300 Video controller

The MVCU1300 is an intelligent, CAN-controlled heavy-duty video control unit, capable of combining video and additional sensor information (such as ultrasound distance data) and outputting on up to 2 monitors.

MVCU1400 Video controller

The MVCU1400 is an intelligent, CAN-controlled heavy-duty multi-camera video control unit, capable of processing up to 4 camera images and displaying them on up to 2 monitors in various modes.

MVCD1000 Video controller

The MVCD1000 is a digital heavy-duty multi-camera video control unit for the parallel processing of up to 4 camera images, merging them with other sensor data and outputting via monitor output or Ethernet video stream.

Features:

- . Connection of up to 12 analogue or digital single-wire sensors
- . Connection of up to 10 sensors on CAN bus
- . Connection of one LASER (I/O) per control lead
- Control via CAN bus (MSB 2.0) and/or 4 control leads
- . Output of imported sensor data via
- . MVCU acts as power supply

Features:

- . Connection of up to 4 heavy-duty cameras or 3 heavy-duty cameras plus one motor zoom camera
- Control via CAN bus (MSB 2.0), a monitor toggle lead and/or 4 control leads
- Main monitor output as single, split, triple or PiP (freely confiqurable).
- . Quad and OSD in 4 colours
- . Monitor output 2 (single, split, quad)

- Integration in vehicle electronic via bidirectional control lead, CAN interface or Ethernet connection
- System expandable with active sensors such as radar or ultrasound (sensor fusion will soon be available)
- Altera FPGA (SoC) with 925 MHz dual-core ARM Cortex-A9 MP Core processor, 1GB RAM, 4 GB Flash (expandable)
- Video input up to 4 cameras (PAL/ NTSC)
- Video output via analogue monitor output (FBAS) and video streaming via Ethernet (soon available)
- Prepared for future requirements thanks to software updates



Wireless systems for construction machinery and vehicles

Overview



MVR6065 Wireless system

The MVR6065 wireless system enables interference-free image transmission over a distance of up to 500 metres. The housing's degree of protection IP65 optimally protects sender and receiver from weather influences. The MVR6065 is compatible and combinable with the MVR6000 wireless system.

Features:

- . Range approx. 500 metres
- . 3 selectable channels for interference-free image transmission
- . Frequency range 2.4 2.4835 HGz
- . ISM band
- . Water-tight
- . Housing degree of protection IP65

MVR5200-1 Video data wireless system

The MVR5200-1 video data wireless system enables the interference-free transmission of the images sent by a MC5200-1 motor zoom camera.

In addition to the image transmission to the video receiver, the signals required for camera control are also sent to the camera via integrated data radio transmission.

Features:

- . Interference-free image transmission
- . Range approx. 300 metres
- . Up to 5 video channels automatic selection of the optimal channel
- . ISM band
- . Integrated data radio transmission for camera control

MVRD1000

Digital wireless system

The MVRD1000 digital wireless system is a robust sender/receiver system for wireless image transmission. Using the compact wireless units, digital camera signals are quickly and without delay sent over long distances to the monitor.

- . Large range (up to 120 m)
- . Digital radio
- . Up to 10 parallel equipment pairs
- . Robust metal housing
- . Operation and status display
- . Small, compact design
- . Water- and dust-tight (IP69K)
- . Rugged plug-in connectors
- . Low power consumption



In-house cable and cable harness assembly

High flexibility – Certified quality







Cables and cable harnesses, accessories and cable protection systems as well as customised solutions

Motec GmbH has more than 25 years of expertise in assembling high-quality, customised cable systems in Germany. At this point in time, we assemble more than 500 different cables in various lengths and designs.

Individually-customised solutions are our specialty: We use all standard plug-in connectors and can produce complex cable harnesses and cable sets.

We process any type of wire or conductor, with diameters from 0.013 mm² (AWG36) to 107.2 mm² (AWG 4/0), without any limits in the number of conductors.

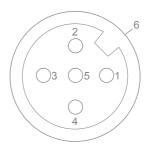


Certified quality for highest demands

- Pull testing
- . Micrograph laboratory
- . Crimp height measuring
- Automatic crimping force monitoring
- . 100 % semi-automatic, logged and functional end testing
- . EDP-supported merchandise management and production planning and control systems
- Operational data recording via bar code
- . 100 % traceability (via batch and serial numbers)

M12 plug MKS10 cabel





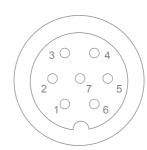
Mini DIN plug MKW10 cabel





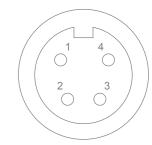
KSB693 plug MK35 cabel





KSB423 plug MK24 cabel







System solutions

Customised solutions for numerous other industries

- . Rails
- . Agriculture
- . Logistics
- . Defence
- . Transport
- . Offshore















Legal notice

Images:

Motec GmbH, Fotolia.com, Frühlings-Krokus © by AnRo0002 (S. 3), Turmdrehkran © by Petra Dirscherl_pixelio.de.jpg (S.25), Kran © by Kunstart.net_pixelio.de (S. 28)

© Motec GmbH, 2016 All information is subject to change. Errors and omissions excluded.



Motec GmbH

Oberweyerer Straße 21 65589 Hadamar-Steinbach GERMANY

Phone +49 0 6433-9145 0 Fax +49 0 6433-9145 45 info@motec-cameras.com www.motec-cameras.com